



April 2020

Week 2 #SolveltWithSTEM@Home Colouring and Experiment Pack featuring Eddie the STEM Guru

Hey...my name's Eddie and I am a Process Operator. I am part of the STEM Team alongside Alice.

We have included a few questions this week...answers will be provided in next week's pack!

There are also two experiments this week, **REMEMBER**, **you must do them** safely and with an adult present.

Eddie's lab coat is never this clean usually. Draw the **stains** on!

Ö




Can you guess what dinosaur he is? (Clue is in the name!)

Do you know how long ago he used to live?


Can you think of two places where you can see him today?



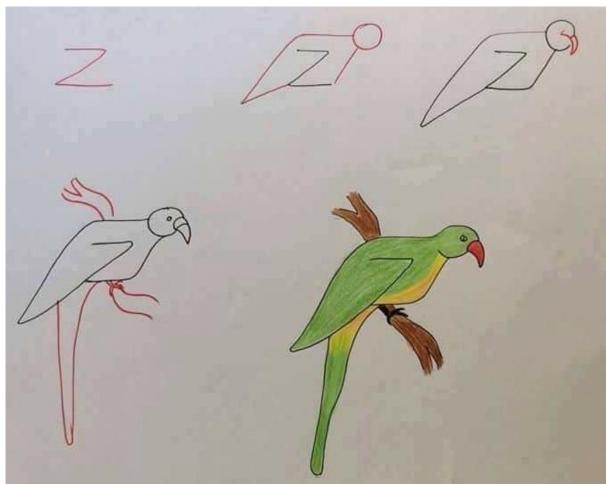




Have you seen any butterflies in your garden? Why not have a go at drawing one



This looks like an exotic bird. Have you seen one in a zoo or perhaps when you have been away on holiday? Try and draw one





Experiment #2: Making edible slime

(Make sure this experiment takes place **alongside an adult**!)

Items Required:

- Condensed milk
- Cornflour
- Sauce pan
- Food colouring

Instructions:

- Pour the 400ml (tin) of condensed milk into the sauce pan.
- Add the 1 tbsp. of cornflour and mix add additional corn flour if needed to thicken.
- Once it is a good consistency, allow the mixture to cool.
- Add the food colouring and mix it in.

Now you have a good slimey mix which is great to play with and even safe enough to eat – **but please check with your parents first to make sure you are not allergic to any of the ingredients.**

E‰onMobil



Experiment #3: Making putty slime

(Make sure this experiment takes place **alongside an adult**!)

Items Required:

- Cornflour
- Shampoo
- Washable glue (PVA)
- Hand or body lotion
- Bowl



Instructions:

- Put 1 cup (120g) of cornflour and 1 cup (240ml) of shampoo into a bowl.
- Mix the two together well.
- Put ¹/₂ cup (60g) of washable glue (PVA) and 1 tbsp. of hand or body lotion into a bowl.
- Mix all together into a mouldable slime.

DO NOT EAT THIS SLIME!

E‰onMobil

We hope you enjoyed the Week 2 activities.

Week 3 will be coming soon.

Best wishes The ExxonMobil Fawley #SolveItWithSTEM Team!

